FAIRFIELD POLICE DEPARTMENT

Monthly Report – December 2016



Chief Gary MacNamara

Fairfield Police Department

www.fpdct.com

This page intentionally left blank.

Section 1: Bureau / Division Reports

- Patrol Division
- Support Services Bureau
 - o Marine Unit
 - o Traffic Crash Investigation
 - o Traffic Safety Unit
 - Animal Control

Section 2: Statistical Activity Summary

Overall Activity

Calls for Service - Total

Alarm Response Summary

Calls for Service - Detailed

Motor Vehicle Activity

Motor Vehicle Accidents

Motor Vehicle Enforcement - Action

Motor Vehicle Enforcement - Violation Type

Parking Ticket Summary

Criminal Activity

Criminal Incidents by Patrol

Criminal Activity by Month

Criminal Arrests by Month

Section 1: Bureau / Division Reports

Noteworthy Police Work

The following officers, supervisors and telecommunicators were recognized for their work during an investigation into a robbery and sexual assault that occurred on 12/17/2016:

Sgt. Gunter, Sgt. Riendeau, Det. Fucci, Det. Kelley, Off. Gonzalez, Off. Colwell, Off. Demotses, Off. Stahl, Off. Quiles, Off. Mastronardi, Off. Koukoulas, TC Lobo, TC Erazmus and TC DiJoseph.

The professionalism and teamwork resulted in the arrest of the suspect in this incident.

Patrol Division

Patrol Division Training:

- Officer Wells conducted simulated tracking with Westport PD at Sherwood Island after the K9 teams were airlifted by helicopter to Sherwood Island.
- ESU Team trained in Dynamic building entries.

16-49928 | 10:19 PM | Robbery / Sexual Assault | Officer Demotses and assisting officers

ECC received a report a woman Robbed and Sexual Assaulted near the intersection of Reef Rd and Veres Street. Under the combined leadership of Sergeant Gunter and Sergeant Riendeau, a flow of information was established from the crime scene to the search team.

- Sergeant Gunter took control of the crime scene, victim's care and interview.
- Sergeant Riendeau took charge of the suspect search team and perimeter.
- Additional first responders to the scene were Lt. Greene, Detective Kelley and Detective Fucci, as well as Officer Gonzalez. The professionalism and compassion they demonstrated to the victim during a time of need was outstanding.
- Officers Colwell, Demotses, Stahl, Quiles, Mastronardi, and Koukoulas displayed a high level of initiative, teamwork and perseverance as they pursued the suspect on a track that lasted nearly an hour. Ultimately, the suspect was located hunkered down several blocks away where he was taken into custody.
- Tele communicators Lobo, Erazmus, and DiJoseph worked behind the scenes of this
 operation to make sure that critical suspect information flowed swiftly and exercised a

high level of teamwork and performed admirably as they dispatched officers to the address and relayed the direction of travel of the fleeing suspect and his physical description.

The suspect was charged with:

- Aggravated Sexual Assault 1st Degree
- Robbery 1st Degree
- Assault 3rd Degree
- Larceny 2nd Degree
- \$500,000 bond

16-50811 | 7:01 PM | Missing Person | Colwell, M | Ruane St

ECC received a report a woman 70 Y/O White Female Missing form Ruane Street. She was reported to have diminished capacity.

- Surrounding agencies notified.
- Entered into NCIC as "Missing".
- K-9 Officer Kaesman conducted an initial track of the area
- She returned home after a nearly 3 hour search.
- Transported to SVMC for evaluation.

16-51537 | 1:08 AM | Suspicious Person | Chamberlain, R | Rosemere Ave

While on routine patrol Off. Chamberlain discovered 2 suspicious males walking in the area of Rosemere Ave., an area which has seen a pattern of recent car burglaries. Neither could explain what they were doing in the area.

- Sunglasses and gift cards were found in their possession
- One suspect was wanted by CT State Police on a warrant.
- One suspect was issued a summons for Possession of Marijuana >.5 oz
- Both suspects had criminal history of Burglaries and Larcenies

16-49656 | 11:55 PM | Ems Overdose | DiMarco, F | Juniper La

ECC received a call of 21y/o overdose not breathing.

 Officers DiMarco and Renaldi, first on scene, found the male to be unresponsive and breathing. Officer DiMarco administered Narcan and Fire Department followed with a second dose. A short time later, the male regained consciousness and transported to St. Vincent's Medical center.

16-50725 | 7:04 PM | Assistance | Kaesmann, E | Wilton PD

Officer Kaesmann provided a K9 Track for Wilton PD at the scene of Burglary in their town.

• Track completed and area searched.

16-50731 | 8:26 PM | Assistance | Kaesmann, E | Easton PD

Officer Kaesmann provided a K9 Track for Easton PD at the scene of Burglary in their town.

• Track completed and area searched.

16-49996 | 3:47 PM | Assistance K-9 Track | Kaesmann, E | Stamford PD

Officer Kaesmann provided a K9 Track for Stamford PD following an armed robbery that occurred in Stamford.

- K9 Maverick located a sweatshirt, believed to belong to one of the suspects, hanging on a broken portion of fencing. Also while in the area, K9 Maverick searched the base of the door at room 158 of the motel and then stopped.
- A search of the room was negative however, Stamford Officers later learned that the suspects had rented a room in that same area of the motel, unknown at this time what room number. After terminating the search and returning to his cruiser K9 Maverick led Officer Kaesmann into a front yard where he located a pile of multiple sweatshirts and sweat pants, possibly belonging to the suspects.

16-51621 | 7:49 PM | Armed Robbery | Kaesmann, E | 01320 Kings Hwy Cutoff

- Occurred as victim attempted to make a deposit of business assets
- B/M approximately 6'5" (wearing mask) with handgun
- Victim struck in face with gun
- K-9 tracked with negative results
- DB responded
- Under investigation

Support Services

- Continued process of processing police officer applications.
- Conducted interviews with potential Assistant Animal Control Officer candidates.
- Took delivery of 10 replacement computers
- Worked with AT&T to set up new 911 system. Scheduled to be installed in January.
- Finished hiring process for new telecommunicator

Training

Several officers were sent to the following classes:

- ESU Training
- Changing the Culture
- Pedestrian/Bicycle Crash Investigation
- Biased Based Policing
- Drug Interdiction and Conducting the Complete Traffic Stop
- Bulletproof Mind
- Crime Prevention
- High Visibility Traffic Enforcement
- Sniper Training

Traffic Crash Investigations

Total Accidents Investigated: 72

Search Warrants: 3 Arrest Warrants: 2

Misdemeanor Summons Issued: 2

Infractions Issued: 6

Events Coordinated:

- Christmas Tree Lighting
- Santa's House (Burr Homestead)
- Holiday 5K Race
- Town Hall Nativity
- Menorah Lighting

Animal Control

Complaints: 65

Wildlife related complaints: **17** Wildlife tested for rabies: **1**

Wildlife testing positive for rabies: 1

Animals impounded: 4 dogs

Animal bites: **6** Enforcement:

Written warnings: 3
Infractions: 2
Misdemeanors: 0
Sold as pet: 1 dog

Animals available for adoption: 1 cat, 1 dog

Traffic Safety Unit

Traffic Stops: **267** Infractions: **142**

Misdemeanor Summonses: 4 Accidents Investigated: 22 Car Seat Installations: 27

Other Activities:

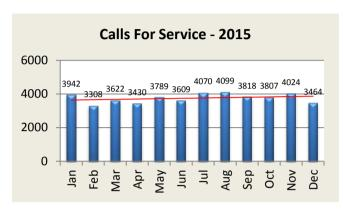
- December 1st Traffic team noticed that the lighting at Sky Hookah Lounge was improper and facing traffic causing a hazard - Zoning Notified
- AAA Luncheon FPD Awarded a Gold Award of Excellence and Sgt. Paris named Traffic Safety Hero of the Year 2016 12/02/2016
- Child Seat clinic conducted on 12/03/16
- Traffic Officers had a meeting with State DOT on 12/08/16 discussing options for the Rt. 1 corridor in Fairfield
- Traffic Stop 16-49243 Two warrants arrest made
- Traffic Team participated in the CT Challenge Law Enforcement on 12/13/16 2nd Place won overall The team also won a \$5000.00 traffic sign
- 12/13/16 Traffic Officers participated in Wreaths Across America and assisted State Police from Middletown Norwalk in an escort of wreaths 195 Rest Stop Ceremony
- Julian Construction plant shut down on One Rod Hwy Traffic Officers assisted
- 12/14/16 Double Fatality on Sunfield Lane Traffic Officers conducted investigation of the scene autopsy notifications photo, laser mapping, Ex-patre warrants completed
- 12/15/16 Pequot Ave curbing project complete
- 12/16/16 State DOT Meeting about traffic issues
- 12/17/16 DUI Arrest 16-49915
- 13 Sign details conducted
- 12/31/16 DUI Arrest 16-51584

Section 3: Statistical Activity Summary

TOTAL CALLS FOR SERVICE

Calls for Service	Jan	Feb	Mar	Apr	May	Jun	Jul	Aug	Sep	Oct	Nov	Dec	YTD
2015	3942	3308	3622	3430	3789	3609	4070	4099	3818	3807	4024	3464	44,982
2016	3978	3847	4297	4694	4397	4011	4459	5191	4391	4281	4111	3820	51,477

Note: Includes miscellaneous calls that may not be listed under the call analysis section

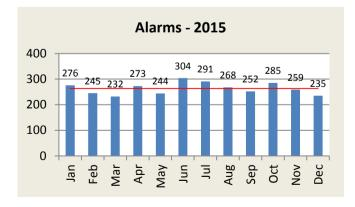


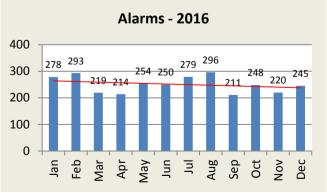


ALARM RESPONSE SUMMARY

Т	otal Alarms	Jan	Feb	Mar	Apr	May	Jun	Jul	Aug	Sep	Oct	Nov	Dec	YTD
	2015	276	245	232	273	244	304	291	268	252	285	259	235	3,164
	2016	278	293	219	214	254	250	279	296	211	248	220	245	3,007

False Alarms	Jan	Feb	Mar	Apr	May	Jun	Jul	Aug	Sep	Oct	Nov	Dec	YTD
2015	276	245	232	273	244	304	287	256	227	266	258	235	3,103
2016	273	291	217	214	251	236	264	257	189	234	203	230	2,859



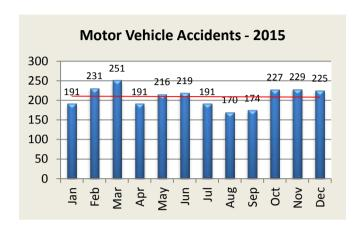


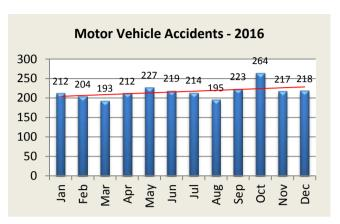
Calls For Service - Detailed Summary

Calls for Service - Type	Jan	Feb	Mar	Apr	May	Jun	Jul	Aug	Sep	Oct	Nov	Dec	YTD
911 Hang Up	7	12	7	15	6	11	11	10	9	4	11	9	112
Abandoned Vehicles	14	8	9	9	9	8	11	10	10	10	10	3	111
Alarms	278	293	219	205	254	250	279	296	211	248	220	245	2998
Animal Complaints	66	68	85	79	114	113	117	132	109	87	72	67	1109
Assaults	9	2	11	4	7	4	6	3	3	6	4	3	62
Assistance	146	138	158	141	152	150	183	163	147	144	137	150	1809
Bank Escorts	19	20	21	20	21	21	19	23	21	20	20	24	249
Bomb Threats	0	0	1	0	0	0	0	0	0	0	0	0	1
Breach of Peace	39	49	56	56	51	62	56	50	48	60	59	43	629
Burglary	4	8	5	6	9	18	13	17	11	7	8	5	111
BusinessChecks	1042	982	1218	1408	1362	1135	1162	1823	1450	1268	1166	1146	15162
Cancelled Alarms	48	58	50	51	62	66	63	46	55	56	60	58	673
Community Events	43	47	56	17	31	39	71	46	62	67	90	78	647
Door Open	8	4	2	11	5	2	1	1	4	7	13	7	65
Drowning	0	0	0	0	0	0	0	0	0	0	0	0	0
EMS	406	409	415	389	395	377	395	360	427	430	389	400	4792
Funeral Escorts	20	15	16	16	14	15	11	11	15	14	23	16	186
Harassment	15	18	26	26	21	10	21	14	20	23	22	12	228
Intoxicated Subjects	5	6	4	9	7	3	13	7	8	11	9	3	85
Investigations	171	157	196	210	235	241	231	198	253	214	191	178	2475
Larceny	20	10	25	38	22	29	20	33	22	23	10	31	283
MVA	212	204	193	210	227	190	214	195	223	264	217	218	2567
Medical Alarms	1	0	0	0	0	2	1	0	0	1	1	0	6
Psychiatric calls	4	8	8	2	3	3	7	2	8	4	5	3	57
Missing Persons	5	1	7	6	5	3	3	6	4	3	6	2	51
Narcotic Violations	11	9	15	12	9	8	10	6	21	10	16	11	138
Noise Complaints	13	17	18	30	59	42	40	25	47	48	22	20	381
Parking Complaints	30	31	25	33	39	37	55	47	56	40	35	44	472
Pistol Permit Apps	47	48	41	35	33	9	13	17	17	24	20	12	316
Reckless Driver	22	28	23	27	39	33	26	30	32	33	32	28	353
Recovered Property	9	13	15	15	16	18	19	19	18	17	13	20	192
Road Hazard	36	54	25	27	32	48	52	35	30	33	30	13	415
Robbery	2	0	1	3	3	2	0	0	0	2	2	1	16
Sex Violation	0	1	1	2	0	2	0	1	0	0	0	1	8
Shoplifter	15	20	14	17	17	11	19	28	23	21	10	13	208
Stolen Vehicles	5	3	3	3	4	5	8			2	6	12	60
Suicide	1	1	0	0	0	1	1	0	0	1	0	0	5
Suicide Attempts/Threats	1	7	8	7	6	5	12	6	4	5	5	7	73
SuspiciousActivity	58	53	76	79	78	102	92	76		79	66	41	898
Theft from MV	26	6	27	19	48	22	25	31	10	63	41	27	345
Trespasser	2	3	7	10	5	8	9	13	15	8	8	4	92
Vandalism	14	19	13	13	19	10	14	23	12	17	12	9	175

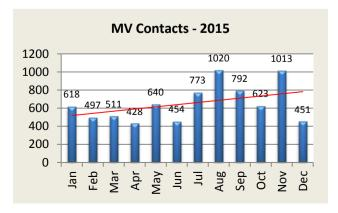
MOTOR VEHICLE ACTIVITY

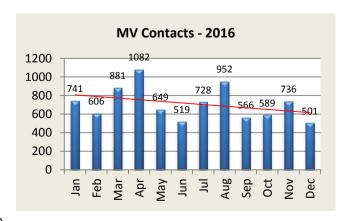
MV Accidents	Jan	Feb	Mar	Apr	May	Jun	Jul	Aug	Sep	Oct	Nov	Dec	YTD
2015	191	231	251	191	216	219	191	170	174	227	229	225	2,515
2016	212	204	193	212	227	219	214	195	223	264	217	218	2,598





MV Enforcement	Jan	Feb	Mar	Apr	May	Jun	Jul	Aug	Sep	Oct	Nov	Dec	YTD
Warnings - 2015	322	268	299	258	317	268	432	616	528	408	442	299	4,457
2016	426	347	518	432	317	255	382	406	310	348	313	297	4,351
Infractions - 2015	231	165	142	108	256	132	268	330	196	160	510	123	2,621
2016	249	203	283	563	275	215	287	481	200	199	379	177	3,511
													•
Misdemeanor - 2015	48	42	46	37	44	30	50	64	46	37	53	20	517
2016	43	34	45	64	37	35	43	44	30	18	19	19	431
				-				•			-		-
Custodial - 2015	6	4	5	4	8	4	10	2	1	6	1	1	52
2016	6	7	9	9	3	9	12	4	8	11	7	2	87
				-				•			-		-
DUI Arrests - 2015	11	17	7	6	15	9	13	8	9	7	7	8	117
2016	8	8	13	5	6	7	5	7	11	10	7	6	93
				-				-			-		
MV Contacts - 2015	618	497	511	428	640	454	773	1020	792	623	1013	451	7,820
2016	741	606	881	1082	649	519	728	952	566	589	736	501	8,550





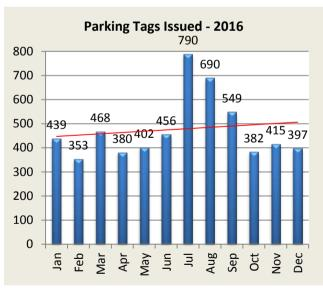
MV Enforcement: Type	Jan	Feb	Mar	Apr	May	Jun	Jul	Aug	Sep	Oct	Nov	Dec	YTD
Speeding Violations	158	130	123	111	59	81	179	120	115	117	110	118	1421
Seatbelt Violations	41	2	64	195	119	80	50	154	11	18	156	3	893
Registration Violations	43	37	61	68	55	50	47	64	57	34	32	35	583
License Violations	27	23	39	44	28	21	31	37	30	27	31	29	367
Distracted Driving	21	24	35	212	62	15	29	184	17	13	64	19	695
Suspended Licence	40	29	30	42	20	20	31	32	14	17	15	15	305
Traffic Light Violation	26	21	32	37	22	19	23	27	29	28	19	17	300

The above incidents are a overview of common violations. These statistics are not the only motor vehicle enforcement actions taken. The above show top 6 violations for the month.

PARKING TICKET SUMMARY

Total Issued	Jan	Feb	Mar	Apr	May	Jun	Jul	Aug	Sep	Oct	Nov	Dec	YTD
2015	289	291	465	432	385	480	752	650	448	473	471	512	5648
2016	439	353	468	380	402	456	790	690	549	382	415	397	5721

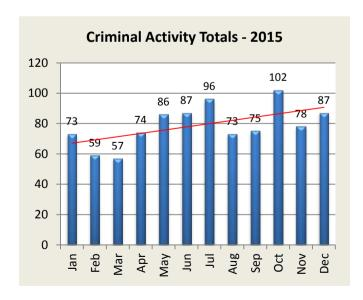


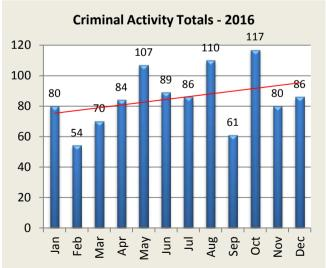


CDI	MIN	ΛI		DE	THE C
CINI		/=\ -	11/14		W 12

Criminal Incidents: Patrol	R2	R3	R4	R5	B2	В3	B4	B5
Larceny	8	3	13	2	9	3	14	3
Vandalism	2	0	0	0	5	1	1	0
MV Theft / Attempt	0	1	5	0	1	0	3	2
Burglary / Attempt	1	0	0	1	1	0	0	2
Assault	0	0	0	0	0	1	2	0
Robbery	1	0	1	0	0	0	0	0

Criminal Activity: Month	Jan	Feb	Mar	Apr	May	Jun	Jul	Aug	Sep	Oct	Nov	Dec	YTD
Larceny - 2015	36	32	25	40	58	54	55	46	41	47	23	49	506
2016	46	20	39	56	70	50	45	62	30	84	50	55	607
Vandalism - 2015	13	6	14	15	14	19	12	17	20	37	30	25	222
2016	14	19	11	12	19	10	14	23	12	17	11	9	171
	•	•		•						•		•	
MV Theft / Attempt - 2015	4	3	1	0	1	1	9	0	4	2	3	4	32
2016	5	3	3	3	4	5	8	5	5	2	6	12	61
Burglary / Attempt - 2015	13	13	9	11	10	6	17	5	7	12	20	5	128
2016	4	8	5	6	7	18	13	17	11	6	7	5	107
Assault - 2015	6	4	7	5	3	6	3	5	3	4	1	4	51
2016	9	2	11	4	4	4	6	3	3	6	4	3	59
Robbery - 2015	1	1	1	3	0	1	0	0	0	0	1	0	8
2016	2	2	1	3	3	2	0	0	0	2	2	2	19
	•	•		•						•		•	
Totals - 2015	73	59	57	74	86	87	96	73	75	102	78	87	947
2016	80	54	70	84	107	89	86	110	61	117	80	86	1,024





Criminal Arrests by Month	lan	Feb	Mar	Λωκ	Mari	lum	Leaf	۸۰۰۰	Con	Oct	Nov	Dec	YTD
			_	Apr	May	Jun	Jul	Aug	Sep	Oct	Nov		
Larceny - 2015	19	12	16	25	17	21	35	30	22	30	30	37	294
2016	23	29	22	33	39	18	20	31	30	39	34	15	333
Vandalism - 2015	1	1	1	1	4	1	2	4	3	5	1	2	26
2016	0	2	1	0	0	0	0	0	0	2	0	0	5
MV Theft / Attempt - 2015	0	1	1	0	0	0	1	0	1	0	0	0	4
2016	1	0	0	1	0	0	0	1	0	0	1	0	4
Burglary / Attempt - 2015	13	4	3	8	0	4	1	2	5	11	0	2	53
2016	2	1	3	12	7	0	5	3	3	4	6	2	48
Assault - 2015	9	5	7	4	4	3	3	5	4	6	2	5	57
2016	9	2	8	5	5	1	2	5	2	4	1	6	50
Robbery - 2015	3	0	1	0	0	0	0	0	0	0	0	0	4
2016	0	0	0	4	2	1	0	0	0	0	0	2	9
Total - 2015	45	23	29	38	25	29	42	41	35	52	33	46	438
2016	35	34	34	55	53	20	27	40	35	49	42	25	449

